

COMPARTMENT TAILSHELF WITH 8" DEEP PLAIN TREADPLATE STEP.

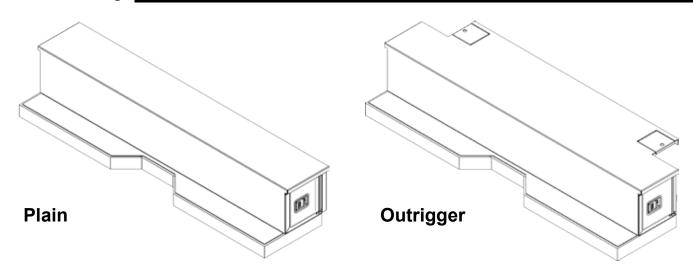
Model	Application	Body Width
TSCPLN89	Supplemental	89"
TSCPLN94	Mtg Kit Req'd	94"
*TSCPLNOR89	Outrigger	89"
*TSCPLNOR94	Outrigger	94"

INSTTSTGT Install Tailshelf Tailgate (Standard tailgate will be deleted)

^{*} Designed for use with C-Series Crane Bodies and G-Series Crane Bodies All tailshelves are custom for Dodge, specify T Handle latch P/N on order - Contact factory

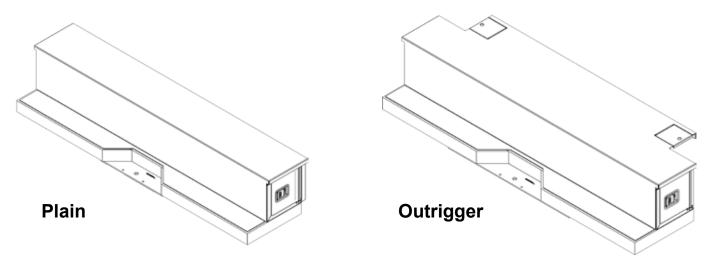


TAILSHELVES



COMPARTMENT TAILSHELF WITH 8" DEEP TREADPLATE STEP WITH PINTLE HOOK RECESS.

Model	Application	Body Width
TSCPHR89	Supplemental	89"
TSCPHR94	Mtg Kit Req'd	94"
*TSCPHROR89	Outrigger	89"
*TSCPHROR94	Outrigger	94"



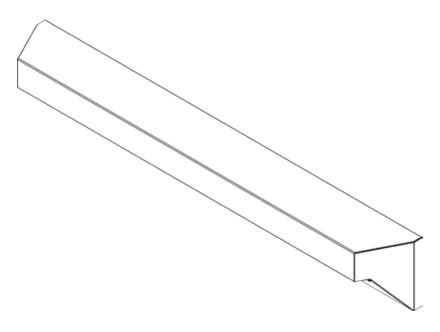
COMPARTMENT TAILSHELF WITH 8" DEEP TREADPLATE STEP WITH BALL HITCH RECESS.

Model	Application	Body Width
TSCBHR89	Supplemental	89"
TSCBHR94	Mtg Kit Req'd	94"
*TSCBHROR89	Outrigger	89"
*TSCBHROR94	Outrigger	94"

INSTTSTGT Install Tailshelf Tailgate (Standard tailgate will be deleted)

^{*} Designed for use with C-Series Crane Bodies and G-Series Crane Bodies All tailshelves are custom for Dodge, specify T Handle latch P/N on order - Contact factory

TAILSHELVES



PLAIN TAPERED TAILSHELF

Model	Width	Body Width
TSPLN8912	12"	89"
TSPLN8918	18"	89"
TSPLN8924	24"	89"
TSPLN9412	12"	94"
TSPLN9418	18"	94"
TSPLN9424	24"	94"

INSTTSTGT Install Tailshelf Tailgate (Standard tailgate will be deleted)

All tailshelves are custom for Dodge.

Supplemental Mounting Kits sold separately for designated applications. Contact the factory for specific part#